

TRANSPORT STATISTICS

SUMMARY REPORT

(2022)

BY

THE TOURISM, TRANSPORT AND COMMUNICATION STATISTICS UNIT

December, 2023

Table of Contents

| List of Figures | 2 |
|--|----|
| List of Acronyms and Abbreviations | 3 |
| Foreword | 4 |
| 1.0: AIR TRANSPORTS STATISTICS | 5 |
| 1.1: Passenger Type | 5 |
| 1:3 Freight on Transit, Loaded and Unloaded | 5 |
| 1.4: Mail Loaded and Unloaded | 6 |
| 2.0: SEA TRANSPORT STATISTICS | 7 |
| 2.1: Passengers crossing at various ferry crossing stations in the Country | 7 |
| 3.0: ROAD TRANSPORT STATISTICS | 11 |
| 3.1: Accidents reported by number and type of Injuries | 11 |
| 3.2: Number of Accident cases reported and persons killed | 12 |
| APPENDIX | 13 |

List of Figures

| Figure 1:Number of Passengers by Type at Banjul International Airport, 2018 – 2022 | 5 |
|--|---|
| Figure 2: Freight (kgs) at Banjul International Airport, 2018 – 2022. | |
| Figure 3: Mails (kgs) at Banjul International Airport, 2018 – 2022 | |
| Figure 4: Number of Passengers at various crossing stations 2020-2022 | |
| Figure 5: Accidents Reported and Persons Killed, 2018-2022 | |

List of Acronyms and Abbreviations

| GCAA | Gambia Civil Aviation Authority |
|-------|--|
| GIA | Gambia International Airlines |
| EU | European Union |
| GPA | Gambia Ports Authority |
| GPF | Gambia Police Force |
| NRA | National Roads Authority |
| UNOPS | United Nations Office for Project Services |

Foreword

This report presents the Transport Statistics of The Gambia for the period 2018-2023. It could serve as a catalyst to enhancing the transport sector of the country. The tourism, transport and communication statistics unit under the Directorate of Economic Statistics of the Gambia Bureau of Statistics (GBoS) data from the Gambia Civil Aviation Authority (GCAA), Gambia International Airlines (GIA), Gambia Ports Authority (GPA), the Gambia Police Force (GPF) and the National Roads Authority (NRA).

The data on air traffic movements is from the GCAA and GIA, and the data on sea transport is from GPA, while data on road accidents and number of registered vehicles data is from GPF and the data on the length of roads is from NRA.

The latest annual reports can be accessed on the Gambia Bureau of Statistics' website (https://www.gbosdata.org/). For users who have specific data needs, the tourism, transport and communication statistics Unit could offer the necessary assistance.

The Gambia Bureau of Statistics wishes to express its profound gratitude to the Statistics Units of GCAA, GIA, GPA, GPF and NRA for making available the necessary data for the compilation of the transport statistics. The bureau of statistics also wishes to thank the staff of the Tourism, Transport and Communication statistics unit for their efforts and dedication in their work and in producing this report. We hope that users will find this report useful.

Nyakassi M.B. Sanyang,

Statistician General

1.0: AIR TRANSPORTS STATISTICS

Air transport statistics is an important indicator to both the public and private sector. It shows how well nations are globalized and connected and promotes the efficient and timely movement of people and goods, thus leading to integration and economic growth. The air transport statistics in The Gambia comprises of different air transport movements, ranging from the movement of air crafts, passengers, freights and mails at the Banjul international Airport.

1.1: Passenger Type

The figure shows that disembarked passengers increased from 98,712 passengers in 2021 to 180,473 passengers in 2022. Similarly, the number of embarked passengers increased from 101,734 passengers in 2021 to 176,392 passengers in 2022.

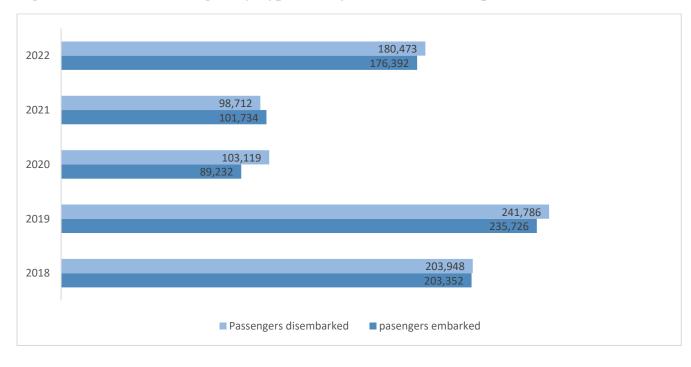


Figure 1:Number of Passengers by Type at Banjul International Airport, 2018 – 2022

1:3 Freight on Transit, Loaded and Unloaded

The weight of freight unloaded, loaded both increased from 2021 to 2022. Looking at the figure below, the weight of freight unloaded increased by 7 percent from 607,247 kgs in 2021 to 647 kgs in 2022. Similarly, freight loaded increased from 760,887 kgs in 2021 to 793,852 kgs in 2022.

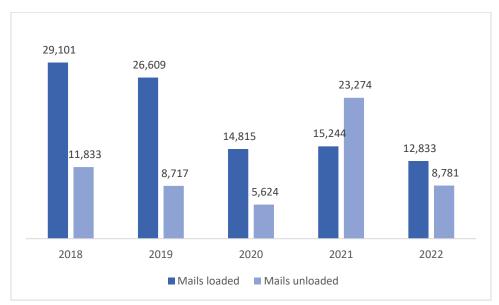


Figure 2: Freight (kgs) at Banjul International Airport, 2018 – 2022

1.4: Mail Loaded and Unloaded

The weight of mails unloaded at the Banjul International Airport decreased from 23,274 kgs in 2021 to 8,781 kgs in 2022. Similarly, the number of mails loaded decreased by about 2000 kgs from 15, 244 kgs in 2021 to 12,833 kgs in 2022.





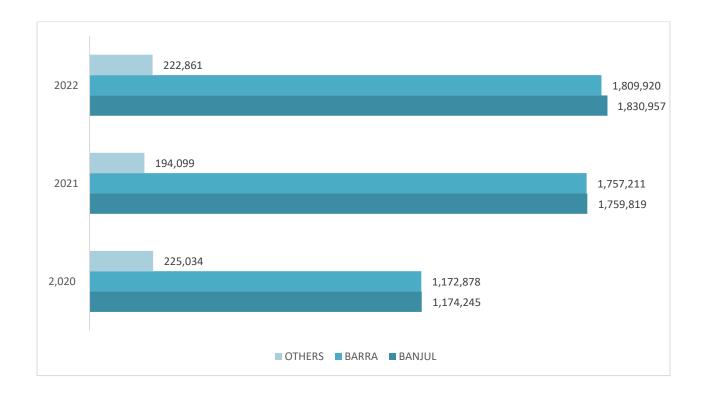
2.0: SEA TRANSPORT STATISTICS

One important indicator for openness of an economy, confidence in its markets and the size of an economy for international traders and business personnel alike is the statistics on transportation of goods in and out of a country. The Gambia as a small open economy is known to be largely dependent on the international economy, sourcing almost all its major goods from other countries. The sea transport statistics mainly entails the number of goods handled, loaded and unloaded at the sea port in Banjul from maritime vessels.

2.1: Passengers crossing at various ferry crossing stations in the Country

The Banjul and Barra crossing stations are the most engaging ferry crossing stations in The Gambia in terms of number of passengers. Both Banjul and Barra recorded an increase in the number of passengers who crossed from about 1.8 million passengers in 2022 compared to 1.7 million in 2021. The other ferry stations include Kaur, Janjanbureh, Barajali, Bansang, which recorded a total of 222,861 people crossing, an increase of 14 percent compared to 194,099 passengers in 2021.





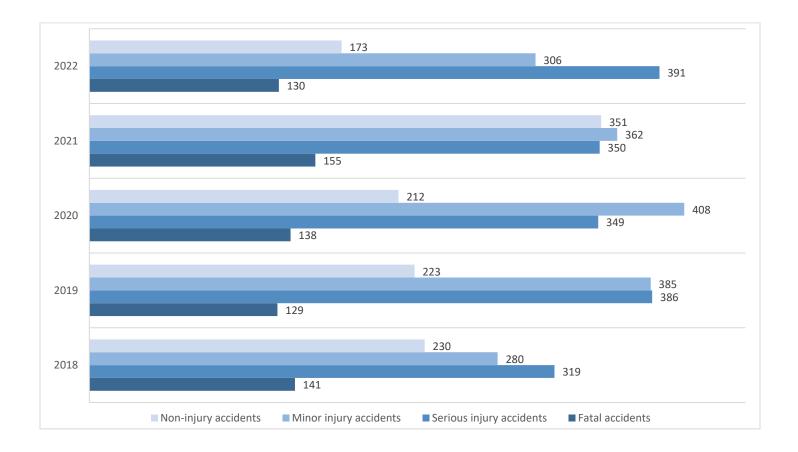
3.0: ROAD TRANSPORT STATISTICS

Road Transport Statistics provides very important statistics on number and types of accident cases reported to the traffic authorities including fatalities and injuries. It also provides information on length of primary and secondary roads as well as paved and unpaved roads available in the country and other types of roads such as tertiary. These statistics will go a long way to inform policy makers for evidence based decision making especially in terms of road infrastructure, traffic facilities, rules and regulations and on road traffic repairs and maintenance works.

3.1: Accidents reported by number and type of Injuries

The figure below shows the types of accidents and their occurrence over the years. Fatal accidents decreased from 155 cases in 2021 to 130 cases in 2021, while serious injury accidents increased from 350 cases in 2021 to 391 cases in 2022. The number of minor injury accidents and non-injury cases both decreased from 362 and 351 in 2021 to 306 and 173 in 2022 respectively. Among the categories, accidents with serious injury recorded the highest number of cases in 2022 while Minor injury accidents recorded the highest in 2021.

Figure 7: Number of Accident Cases Recorded by Type of Accident, 2018 – 2022



3.2: Number of Accident cases reported and persons killed

The number of accident cases recorded has generally decreased from 2021 to 2022 by 6.5 per cent. The number of people who died also decreased from 200 persons in 2021 to 187 persons in 2022.

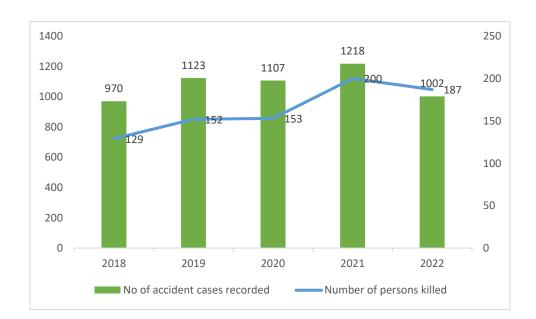


Figure 5: Accidents Reported and Persons Killed, 2018-2022

APPENDIX Table 1: Air traffic at Banjul International Airport by year, 2018 -2022

| Air Traffic | 2018 | 2019 | 2020 | 2021 | 2022 |
|--------------------------|-----------|-----------|-----------|-----------|-----------|
| Aircraft Movements | 3,618 | 2,616 | 1,135 | 1,542 | 2497 |
| Passengers disembarked | 203,948 | 241,786 | 103,119 | 98,712 | 180,473 |
| Passengers embarked | 203,352 | 235,726 | 89,232 | 101,734 | 176,392 |
| Total Passengers Handled | 407,300 | 477,512 | 192,351 | 200,446 | 356,865 |
| Freight unloaded (Kgs) | 821,680 | 1,050,225 | 608,426 | 607,247 | 647,586 |
| Freight loaded (Kgs) | 630,301 | 632,636 | 540,884 | 760,887 | 793,852 |
| Total Freight Handled | 1,451,981 | 1,682,861 | 1,149,310 | 1,368,134 | 1,441,438 |
| Mail unloaded (Kgs) | 11,833 | 8,717 | 5,624 | 23,274 | 8,781 |
| Mail loaded (Kgs) | 29,101 | 26,609 | 14,815 | 15,244 | 12,833 |
| Total Mail Handled (Kgs) | 40,934 | 35,326 | 20,439 | 38,518 | 21,614 |

Source: GCCA and GIA

Table 2: Number of Passengers crossing at various stations 2018-2022

| STATIONS | 2,020 | 2021 | 2022 | | |
|----------|-----------|-----------|-----------|--|--|
| BANJUL | 1,174,245 | 1,759,819 | 1,830,957 | | |
| BARRA | 1,172,878 | 1,757,211 | 1,809,920 | | |
| OTHERS | 225,034 | 194,099 | 222,861 | | |

Source: Gambia Ferries Service Company

*The other ferry stations include Kaur, Janjanbureh, Barajali, Bansang, Basse, Fatoto and Baati

Table 3: Accident Cases and Number of Persons killed or injured, 2017-2021

| | | | | | Num | ber of po | ersons k | illed or in | njured | | | | | | | |
|-------|--|---------|-----|---------------------------|---------------------------------------|-----------------------------|----------|----------------------------------|-----------------------------|-----|---------------------------------|--------------------------|-----|--|--|---|
| Year | No of accident cases recorded | acciden | in | Person volved (sex) | (b) Serious injury accidents | Person involved (sex) | | (c) | Person involved (sex) | | (d) | Person involved (sex) | | Total | | |
| | | | | | | | | Minor injury accide nts | | | Non- injury accide nts | | | number of persons killed | | |
| | | | | | | | Μ | F | | Μ | F | | Μ | F | | Μ |
| 2018 | 970 | 141 | 93 | 36 | 319 | 308 | 152 | 280 | 298 | 173 | 230 | 234 | 42 | 129 | | |
| 2019 | 1,123 | 129 | 113 | 39 | 386 | 430 | 189 | 385 | 370 | 204 | 223 | 312 | 28 | 152 | | |
| 2020 | 1,107 | 138 | 111 | 42 | 349 | 402 | 133 | 408 | 419 | 176 | 212 | 287 | 36 | 153 | | |
| 2021 | 1218 | 155 | 156 | 44 | 350 | 309 | 131 | 362 | 325 | 138 | 351 | 403 | 68 | 200 | | |
| 2022 | 1002 | 130 | 144 | 43 | 391 | 502 | 158 | 306 | 337 | 158 | 173 | 230 | 52 | 187 | | |
| Total | 5420 | 693 | 617 | 204 | 1795 | 1951 | 763 | 1741 | 1749 | 849 | 1189 | 1466 | 226 | 821 | | |

Source: GPF